

Fund Update

for the year ended 31 March 2021

This fund update was first made publicly available on 28 June 2021

What is the purpose of this update?

This document tells you how the AMPCI NZ Fixed Interest fund has performed and what fees were charged. The document will help you to compare the fund with other funds. AMP Wealth Management New Zealand Limited prepared this update in accordance with the Financial Markets Conduct Act 2013. This information is not audited and may be updated.


Description of this fund

This is a single sector fund with exposure to fixed interest securities. The fund may also have exposure to financial derivative instruments for hedging or as part of its investment strategy. The fund aims to primarily preserve the value of investment with some capital growth by investing predominantly in New Zealand fixed interest assets. It may contain some exposure to Australian fixed interest.

Total value of the fund	\$9,809,358
Number of investors in the fund	722
The date the fund started	9 August 2004

What are the risks of investing?

Risk indicator for the AMPCI NZ Fixed Interest fund:



The risk indicator is rated from 1 (low) to 7 (high). The rating reflects how much the value of the fund's assets goes up and down. A higher risk generally means higher potential returns over time, but more ups and downs along the way.

To help you clarify your own attitude to risk, you can seek financial advice or work out your risk profile at sorted.org.nz/tools/investor-kickstarter.

Note that even the lowest category does not mean a risk-free investment, and there are other risks that are not captured by this rating.

This risk indicator is not a guarantee of a fund's future performance. The risk indicator is based on the returns data for the past 5 years. While risk indicators are usually relatively stable, they do shift from time to time. The risk indicator will continue to be updated in future fund updates.

Specific risk

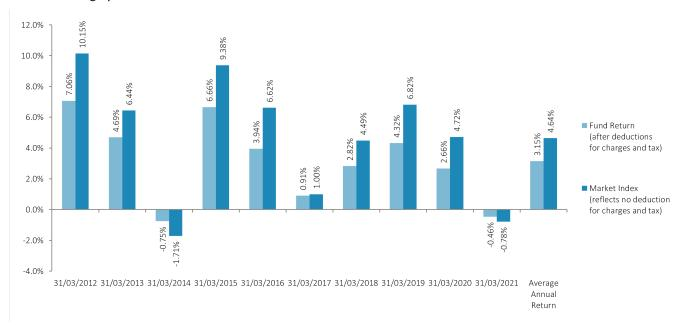
In addition to the general investment risks, you should be aware this fund is concentrated in a particular asset class and not diversified across multiple asset classes. At any given point, market conditions that cause one asset class to perform well may cause another asset class to perform poorly. This could result in negative or lower than expected returns compared to a fund which is diversified across multiple asset classes.

How has the fund performed?

	Average over past 5 years	Past year
Annual return (after deductions for charges and tax)	2.04%	-0.46%
Annual return (after deductions for charges but before tax)	2.83%	-0.65%
Market index annual return (reflects no deduction for charges and tax)	3.21%	-0.78%

The market index annual return is based on the Bloomberg NZBond Composite 0+ Yr Index. Additional information about the market index is available on the offer register at **disclose-register.companiesoffice.govt.nz**. Index disclaimers can be found on the AMP website at **amp.co.nz/indexdisclaimers**.

Annual return graph



This shows the return after fund charges and tax for each of the last 10 years ending 31 March. The last bar shows the average annual return for the last 10 years, up to 31 March 2021.

Important: This does not tell you how the fund will perform in the future.

What fees are investors charged?

Investors in the AMPCI NZ Fixed Interest fund are charged fund charges. In the year to 31 March 2021 these were:

	% net asset value
Total fund charges ¹	0.97%
Which are made up of -	
Total management and administration charges	0.97%
Including -	
Manager's basic fee	0.75%
Other management and administration charges	0.22%
Total performance-based fees	0.00%
Other charges	Dollar amount per investor or description of how charge is calculated
NIL	

Investors may also be charged individual action fees for specific actions or decisions (for example, for withdrawing from or switching funds). Small differences in fees and charges can have a big impact on your investment over the long term.

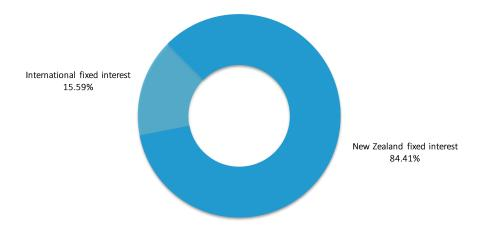
Example of how this applies to an investor

Craig had \$10,000 in the fund at the start of the year and did not make any further contributions. At the end of the year, Craig incurred a loss after fund charges were deducted of \$46.00 (that is -0.46% of his initial \$10,000). Craig also paid \$0.00 in other charges. This gives Craig a total loss after tax of \$46.00 for the year.

What does the fund invest in?

Actual investment mix²

This shows the types of assets that the fund invests in.



Target investment mix

This shows the mix of assets that the fund generally intends to invest in.

Asset Type	Allocation
Cash and cash equivalents	0.00%
New Zealand fixed interest	100.00%
International fixed interest	0.00%
Australasian equities	0.00%
International equities	0.00%
Listed property	0.00%
Unlisted property	0.00%
Commodities	0.00%
Other	0.00%

Top 10 investments²

	Name	Percentage of fund net assets	Asset Type	Country	Credit rating (if applicable)
1	New Zealand Government bond maturing 20 Apr 29	8.41%	New Zealand fixed interest	New Zealand	AA+
2	New Zealand Government bond maturing 15 Apr 27	7.53%	New Zealand fixed interest	New Zealand	AA+
3	New Zealand Government bond maturing 15 May 31	5.44%	New Zealand fixed interest	New Zealand	AA+
4	New Zealand Government bond maturing 14 Apr 33	4.29%	New Zealand fixed interest	New Zealand	AA+
5	New Zealand Government bond maturing 15 Apr 37	4.20%	New Zealand fixed interest	New Zealand	AA+
6	New Zealand Local Government Funding Agency bond maturing 15 Apr 25	3.99%	New Zealand fixed interest	New Zealand	AA+
7	International Bank for Reconstruction bond maturing 24 Jan 24	2.96%	New Zealand fixed interest	New Zealand	AAA
8	Kiwibank Ltd bond maturing 14 Nov 22	2.11%	New Zealand fixed interest	New Zealand	A+
9	New Zealand Government bond maturing 15 May 41	1.99%	New Zealand fixed interest	New Zealand	AA+
10	New Zealand Government bond maturing 15 Apr 25	1.90%	New Zealand fixed interest	New Zealand	AA+

The top 10 investments make up 42.82% of the fund.

Currency hedging

The fund will (or will invest in underlying funds that will) hedge foreign currency exposure back to New Zealand dollars.

Key personnel

This shows the directors and employees who have the most influence on the investment decisions of the fund.

Name	Current position	Time in current position	Other current position	Time in other current position
Timothy Pritchard	Investment Committee	2 years and	General Counsel,	2 years and
	Member	0 months	AMP Wealth Management New Zealand	10 months
Jeffery Darren Ruscoe	Investment Committee	2 years and	Chief Client Officer,	2 years and
	Member	0 months	AMP Wealth Management New Zealand	0 months
Blair Robert Vernon	Investment Committee	9 years and	Chief Executive,	2 years and
	Member	9 months	AMP Wealth Management New Zealand	3 months
Mark David Ennis	Investment Committee	0 years and	Managing Director,	1 year and
	Member	8 months	AdviceFirst Limited	1 month

Further information

You can also obtain this information and some additional information from the offer register at disclose-register.companiesoffice.govt.nz.

Notes

- 1 The total fund charges are inclusive of any applicable GST.
- 2 The actual investment mix and top ten investments have been calculated excluding cash and cash equivalents held for operational purposes.

Phone 0800 267 111

Email <u>investments@amp.co.nz</u>

Web amp.co.nz

Follow Us On

Want to know more?

For more information about the Scheme, please visit amp.co.nz, contact us on 0800 267 111 or talk to your Adviser today. Your Adviser's disclosure statement is available from your Adviser on request and free of charge.