

Fund Update

for the year ended 31 March 2022

This fund update was first made publicly available on 30 June 2022

What is the purpose of this update?

This document tells you how the AMP Select Income Fund has performed and what fees were charged. The document will help you to compare the fund with other funds. AMP Wealth Management New Zealand Limited prepared this update in accordance with the Financial Markets Conduct Act 2013. This information is not audited and may be updated.

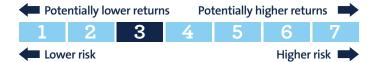
Description of this fund

This is a single sector fund which aims to preserve the value of your investment by investing in NZ fixed interest and cash assets.

Total value of the fund	\$758,135	
Number of investors in the fund	42	
The date the fund started	9 August 2004	

What are the risks of investing?

Risk indicator for the AMP Select Income Fund:



The risk indicator is rated from 1 (low) to 7 (high). The rating reflects how much the value of the fund's assets goes up and down. A higher risk generally means higher potential returns over time, but more ups and downs along the way.

To help you clarify your own attitude to risk, you can seek financial advice or work out your risk profile at **sorted.org.nz/tools/investor-kickstarter**.

Note that even the lowest category does not mean a risk-free investment, and there are other risks that are not captured by this rating.

This risk indicator is not a guarantee of a fund's future performance. The risk indicator is based on the returns data for the past 5 years. While risk indicators are usually relatively stable, they do shift from time to time. The risk indicator will continue to be updated in future fund updates.

Specific risk

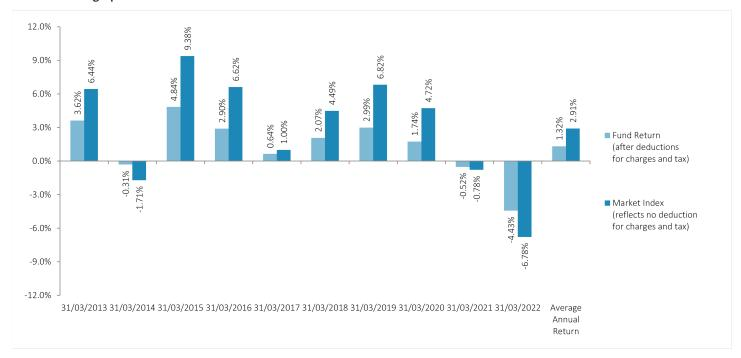
In addition to the general investment risks, you should be aware this fund is concentrated in a particular asset class and not diversified across multiple asset classes. At any given point, market conditions that cause one asset class to perform well may cause another asset class to perform poorly. This could result in negative or lower than expected returns compared to a fund which is diversified across multiple asset classes.

How has the fund performed?

	Average over past 5 years ¹	Past year ¹
Annual return (after deductions for charges and tax)	0.33%	-4.43%
Annual return (after deductions for charges but before tax)	0.46%	-5.80%
Market index annual return (reflects no deduction for charges and tax)	1.57%	-6.78%

The market index annual return is based on the Bloomberg NZBond Treasury 0+ Yr Index from December 2021. Prior to December 2021, the market index annual return was based on the Bloomberg NZBond Composite 0+ Yr Index. The index was changed in line with the transition of this fund to a new underlying fund manager. Additional information about the market index is available on the offer register at disclose-register.companiesoffice.govt.nz. Index disclaimers can be found on the AMP website at amp.co.nz/indexdisclaimers.

Annual return graph¹



This shows the return after fund charges and tax for each of the last 10 years ending 31 March. The last bar shows the average annual return for the last 10 years, up to 31 March 2022.

Important: This does not tell you how the fund will perform in the future.

What fees are investors charged?

Investors in the AMP Select Income Fund are charged fund charges. In the year to 31 March 2022 these were:

	% net asset value
Total fund charges (estimated) ²	1.44%
Which are made up of -	
Total management and administration charges (estimated)	1.44%
Including -	
Manager's basic fee ³	1.20%
Other management and administration charges (estimated) $\!\!\!^4$	0.24%
Total performance-based fees	0.00%
Other charges	Dollar amount per investor or description of how charge is calculated
NIL	

Investors may also be charged individual action fees for specific actions or decisions (for example, for withdrawing from or switching funds). Small differences in fees and charges can have a big impact on your investment over the long term.

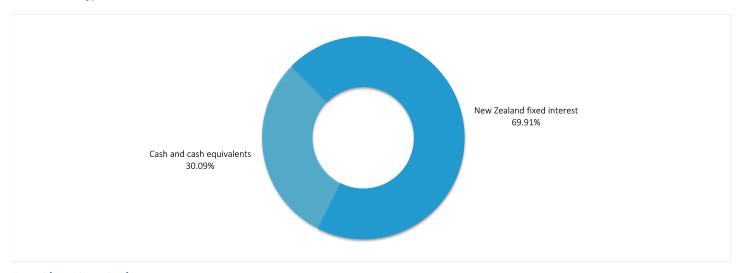
Example of how this applies to an investor

Craig had \$10,000 in the fund at the start of the year and did not make any further contributions. At the end of the year, Craig incurred a loss after fund charges were deducted of \$443.00 (that is -4.43% of his initial \$10,000). Craig also paid \$0.00 in other charges. This gives Craig a total loss after tax of \$443.00 for the year.

What does the fund invest in?

Actual investment mix⁵

This shows the types of assets that the fund invests in.



Target investment mix

This shows the mix of assets that the fund generally intends to invest in.

Asset Type	Allocation
Cash and cash equivalents	30.00%
New Zealand fixed interest	70.00%
International fixed interest	0.00%
Australasian equities	0.00%
International equities	0.00%
Listed property	0.00%
Unlisted property	0.00%
Commodities	0.00%
Other	0.00%

Top 10 investments⁵

	Name	Percentage of fund net assets	Asset Type	Country	Credit rating (if applicable)
1	New Zealand Government Bond - maturing 15 Apr 2023	9.67%	New Zealand fixed interest	New Zealand	Aaa
2	New Zealand Government Bond - maturing 20 Apr 2029	7.94%	New Zealand fixed interest	New Zealand	Aaa
3	New Zealand Government Bond - maturing 15 Apr 2025	7.77%	New Zealand fixed interest	New Zealand	Aaa
4	New Zealand Government Bond - maturing 15 Apr 2027	7.73%	New Zealand fixed interest	New Zealand	Aaa
5	New Zealand Government Bond - maturing 15 May 2024	7.56%	New Zealand fixed interest	New Zealand	Aaa
6	New Zealand Government Bond - maturing 15 May 2031	5.95%	New Zealand fixed interest	New Zealand	Aaa
7	New Zealand Government Bond - maturing 15 Apr 2037	5.60%	New Zealand fixed interest	New Zealand	Aaa
8	New Zealand Government Bond - maturing 14 Apr 2033	4.93%	New Zealand fixed interest	New Zealand	Aaa
9	New Zealand Government Bond - maturing 15 May 2026	3.11%	New Zealand fixed interest	New Zealand	Aaa
10	Bank of New Zealand Call Account	3.10%	Cash and cash equivalents	New Zealand	N/A

The top 10 investments make up 63.36% of the fund.

Key personnel

This shows the directors and employees who have the most influence on the investment decisions of the fund.

Name	Current position	Time in current position	Other current position	Time in other current position
Timothy Pritchard	Investment Committee	3 years and	General Counsel,	3 years and
	Member	0 months	AMP Wealth Management New Zealand	10 months
Jeffery Darren Ruscoe	Investment Committee	3 years and	Chief Client Officer,	3 years and
	Member	0 months	AMP Wealth Management New Zealand	0 months
Blair Robert Vernon	Investment Committee	10 years and	Chief Executive,	3 years and
	Member	9 months	AMP Wealth Management New Zealand	3 months
Mark David Ennis	Investment Committee	1 year and	Managing Director,	2 years and
	Member	8 months	AdviceFirst Limited	1 month

Further information

You can also obtain this information and some additional information from the offer register at disclose-register.companiesoffice.govt.nz.

Notes

- In December 2021, AMP Wealth Management New Zealand Limited (AMPWM) took over from AMP Capital Investors (New Zealand) Limited (AMP Capital), now known as Macquarie Asset Management (NZ) Limited (Macquarie), as the underlying fund manager for this fund. The fund performance in the table shows fund performance which relates to both AMPWM (with support from BlackRock Investment Management (Australia) Limited) and AMP Capital, now known as Macquarie.
- 2 The total fund charges are inclusive of any applicable GST.
- The Manager's basic fee is an estimated bundled fee for the combined services of the Supervisor, underlying investment management fees and an Adviser fee being up to 0.45%.
- The other management and administration charges include estimates of underlying fund charges provided by underlying fund managers.
- 5 The actual investment mix and top ten investments have been calculated excluding cash and cash equivalents held for operational purposes.

Phone 0800 267 111

Email <u>investments@amp.co.nz</u>

Web amp.co.nz

Follow Us On



Want to know more?

For more information about the Scheme, please visit amp.co.nz, contact us on 0800 267 111 or talk to your Adviser today.